
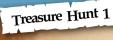
SHORE



PEET





'X' MARKS THE SPOT

Find all 3 treasure map pieces to reveal 'X' marks the spot...

paper and a crayon to take rubbings.
The aligning stone and distant
Alkimos Shipwreck will reveal the
location of the first map piece...





Rubbing paper and crayons are available at Shorehaven's Sales and Information Centre. Or just bring your own A3 paper and crayons from home!



My Notes



Lantern

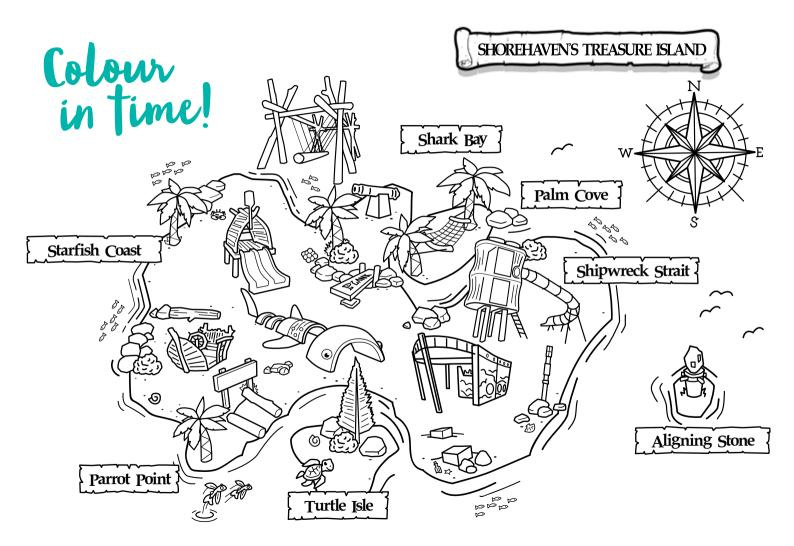


A captain's word sleuth.

 $\mathbf{D} \mathbf{W}$ CANNONBXURGM RKSCGHAMMOCKA MANTABYAIKHGP 7 P V I AMERMA AAOT R LNOUY D G V XHNNEAH A V X NLANDRK UMS

Telescope Treasure Starfish **Bandana** Captain **Compass** Hammock Octopus **Rubies Island** Pearls Cannon Whale Gold Mermaid **Jewels Beach** Shell Ship Map





Treasure Hunt 4

ADVENTURE ON THE ISLAND

Find and complete all 10 activities on Shorehaven's Treasure Island.

(Hint) explore and have fun on the island...

- Captain the Ship
- Climb the Smoke Stack
- Escape Down the Slide
- Be swallowed by a Whale Shark
- Rest in a Hammock
- Fire a Cannon
- Swing on a Rope
- Walk the Plank
- Be rescued on a Raft
- Tell a Tale

How to fold a pirate hat.





Place a piece of newspaper in front of you with the long side up.

Fold in half vertically.







Fold in half horizontally.

Unfold.









Fold the top corners into the centre line, making sure to keep them even.



Fold one of the bottom flaps up.



Turn over and fold the other bottom flap up.



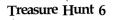
Treasure Hunt 5

SECRET STARFISH

Find all 20 hidden starfish (Hint) the clue is in the name...

- 1 Post Starfish
- 2 Log Starfish
- 3 Wall Starfish
- 4 Rock Starfish
- 5 Step Starfish
- 6 Book Starfish
- 7 Seafaring Starfish
- 8 Crate Starfish
- 9 Squashed Starfish
- 10 Dizzy Starfish

- 11 Swimming Starfish
- 12 Swallowed Stafish
- 13 Lazy Starfish
- 14 Aligned Starfish
- 15 Sitting Starfish
- 16 Sizzling Starfish
- 17 Shaded Starfish
- 18 Target Starfish
- 19 Welcome Starfish
- 20 Swing Starfish



HOW MANY FISH?

How many fish are there in the shoals around the island?

(Hint) more than one...



Where do fish sleep?

Ou a seabed

How do you make an octopus laugh?

With ten-tickles

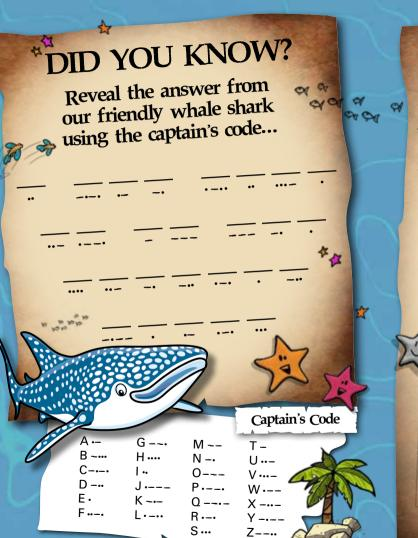






#





30 Fish

Treasure Hunt 6 - How Many Fish?

20. Swing Startish - On the rope swing.

19. Welcome Startish - Un the main entry sign. larget Startish – Un a target board.

north of Shark Bay.

1). Shaded Starfish - Under a shade structure

16. Sizzling Startish - Un the BBU north of Shark Bay.

15. Sitting Startish - On a bench at Parrot Point.

14. Aligned Startish - On the aligning stone. 13. Lazy Starfish - On a hammock post.

1.5. Swallowed Startish - Inside the whale shark belly. 11. Swimming Starfish – In the water at Palm Cove.

10. Dizzy Startish – On the ship steering wheel.

to the big compass.

Squashed Starfish - In a footprint near

8. Crate Startish - On a crate on Startish Coast.

Seataring Startish - Un the side of the ship hull.

in the Beach Shack. Rook Startish - On a book podium

2. Step Startish – On a step near the plank.

small boat rocker.

4. Hock Startish - On a rock near the or the big slide.

Wall Starfish - On a wall near the end

rod zgatusu - On a log next to the whale shark. host Startish – On a coloured marker post.

Treasure Hunt 5 - Secret Startish

- 5. Use your hands to dig the sand, where X marks the spot, to reveal the hidden treasure.
- 4. The completed treasure map rubbing showing X marks the spot should look like this:
 - near the small boat rocker. 3. The third map piece is on a rock

12. Red Stingray - Near Turtle Isle

8. Blue Shark - In Shark Bay

10. Startish - Hiding all over the Island 9. Whale Shark - North of Turtle Isle

Blue liger Shark - In Palm Cove

4. Red Hammerhead Shark - In Palm Cove

Green Parrot – Next to the Beach Shack

Treasure Hunt 3 - Shark! Parrot! Turtle!

Lantern – On a bench in Shipwreck Strait

11. Bottle - On the main entry sign

p: Root – On a rock in Shark Bay

Plag – On a rock next to the plank

3. Rope - On a rock near Palm Cove

d. lelescope – On a rock on lurtle Isle

 Key – On a rock in Shipwreck Strait Treasure Hunt 2 - Lost Equipment

Compass – On the side of the ship hull

TU. Ship's Wheel - Un a log near the

9. Feather - On a rock on Startish Coast

Anchor – On a log near the Beach Shack

7. Hook - On a rock near the whale shark tail

1. Hed Parrot - On a hammock post in Palm Cove

p. Green liger Shark - In Shark Bay

- North of Startish Coast

p. Blue Hammerhead Shark

3. Iurtle - Un Iurtle Isle

target boards

11. Shoal of Fish - Swimming around the Island

- at the top of the log steps.
- 7. The second map piece is on a rock

is at the base of the marker post. near to the stone. The first map piece the playground. Stand on the tootprints and correct coloured marker post in match the distant Alkimos shipwreck 1. Use the holes in the aligning stone to

Treasure Hunt 1 - 'X' Marks the Spot

SIÐMSUY

SHORE

ShorehavenAlkimos #ShorehavenLife shorehaven.com.au



PEET